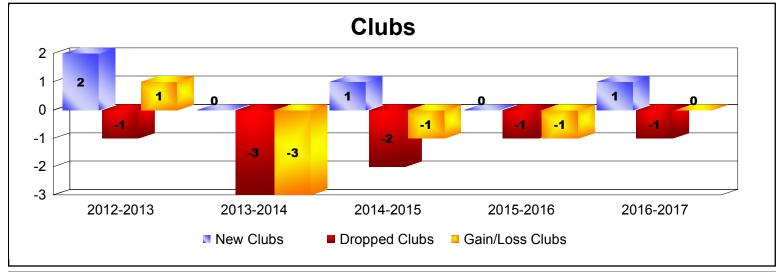
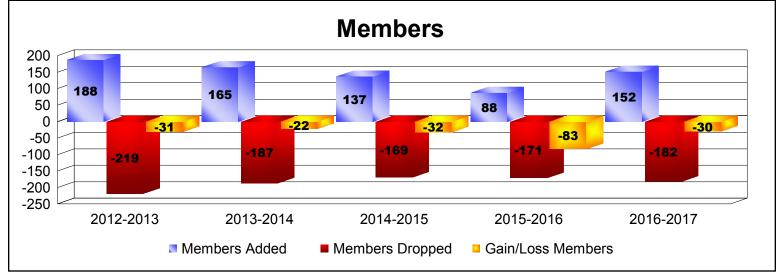
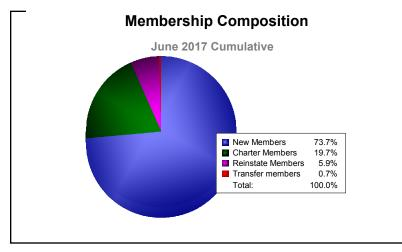
District 18 O

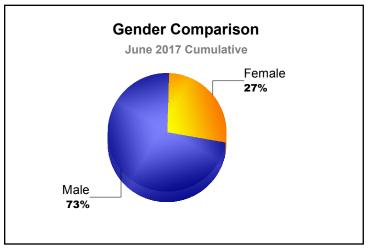
As of June 2017 Cumulative

Year	New Clubs	Dropped Clubs	Gain/ Loss Clubs	New Members	Charter Members	Reinstate Members	Transfer Members	Total Member Added	Total Members Dropped	Gain/ Loss Members
2012-2013	2	-1	1	106	71	5	6	188	-219	-31
2013-2014	0	-3	-3	135	6	17	7	165	-187	-22
2014-2015	1	-2	-1	92	28	8	9	137	-169	-32
2015-2016	0	-1	-1	85	0	3	0	88	-171	-83
2016-2017	1	-1	0	112	30	9	1	152	-182	-30
Average	1	-2	-1	106	27	8	5	146	-186	-40









MBR0065 Page 1 of 1 7/21/2017 12:51:32PM